SEZ2

Valve actuator, 24 V or 230 V supply voltage and 0...10 V or 2– point/3– point control



SEZ2 is a range of electromechanical valve actuators with 200N actuating force intended for control of Industrietechnik 's valves VFX2/VFX3/VFX4 and VFPI/VFPIP/VFPIM (DN15-32 with stroke 2.7 mm/6 mm) as well as for a wide range of other valves on the market. The actuators can be operated manually with the manual override mechanism, using an Allen key, on the top.

- Automatic stroke detection 1-8.5 mm stroke
- DIP-switches for settings (0...10 V)
- LED indication
- IP54 with upside down mounting possible
- Halogen free cable

Application

SEZ2 is a range of electromechanical actuators intended for use in applications such as heating, cooling, ventilation, chilled beams, fan-coils and radiators. Model SEZ2M24 has DIP switches for setting different functions.

Installation

The actuators are easily installed. Upside down mounting is allowed, along with the standard horizontal and vertical installations.



Manual power is sufficient when fixing the actuator to the valve. Do not use any tools as they can damage the actuator bracket.

The actuators are also easily used with valves of other brands. For requirements for valves that can be motorised, see image below.

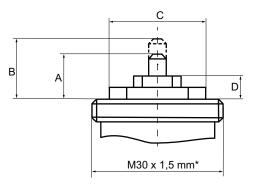
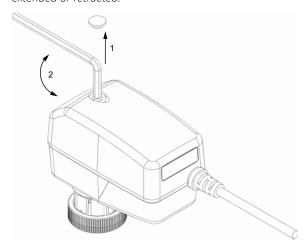


Fig. 1 A = min. 9.0 mm; B = max 17.5 mm; C = max Ø 20.5 mm; D = max 9.0 mm, * Adapters in range M28 x 1.5 mm to M30 x 1.5 mm are available. Contact Industrietechnik for more information.



Manual override

The actuator can be operated manually. By removing the rubber seal on the top (1), and turning the Allen key clockwise or counterclockwise (2), the stem is either extended or retracted.



DIP-switches (only SEZ2M24)

Model SEZ2M24 has six DIP-switches for setting different functions. The actuator is delivered with factory setting as shown in the table below. All switches are set to "Off", except switch 1. The adjusted settings will be valid only after next power-on.

Off	On		Off	On
	1 2	1	Actuator stem re- tract to close	Actuator stem ex- tend to close
	3	2	Flow: Equal percentage	Flow: Linear
	4	3	Direct action	Reverse action
	5	4	010 V input	210 V input
6		5	Plug: Linear	Plug: Equal percentage
		6	Input: V DC	Input: 020 mA / 420 mA

SW1 Operational direction of the valve

Off: The valve is closed when the valve stem is in its highest position

On: The valve is closed when the valve stem is in its lowest position.

SW2 Desired effective characteristic

Off: Effective equal percentage flow characteristics On: Effective linear flow characteristics.

SW3 Reverse/Direct operation

Off: Direct operation. The actuator opens the valve on increasing control signal.

On: Reverse operation. The actuator closes the valve on increasing control signal.

SW4 Control signal

Off: 0...10 V DC On: 2...10 V DC

SW5 Valve flow characteristic

Off: Linear.

On: Equal percentage.

SW6 Control signal, type

Off: Voltage 0 (2)-10 V On: Current 0 (4)-20mA

LED indication

The actuator has two LED lights with indications according to the table below.

Green LED fixed light	Actuator moving, under operation	
Green LED quick flash	Stroke adaption	
Green LED slow flash (Flash twice + Off 2 sec.)	0% position	
Green LED slow flash (Flash twice + On 1 sec. + Off 1 sec.)	100% position	
Red LED lights	End of SWs fault / more than 2 faults	
Red LED quick flash	One of End SWs fault	
Red LED slow flash (Flash once + Off 2 sec.)	Settings changed during operation (only SEZ2M24)	
Red LED slow flash (Flash twice + Off 2 sec.)	Auto stroke adapt fault	



Technical data

Stroke	1-8.5 mm
Running time	5.5 s / mm
Force	200 N
Visual position indicator	LED
Status and diagnostic indicator	LED
Manual override	By 4 mm Allen key
Ambient temperature	050 °C
Ambient humidity	95 % RH, non-condensing
Dimensions (W x H x L)	50 x 88 x 93 mm
Protection class	IP54
Cable length	1.5 m (halogen free)

(€

This product carries the CE-mark. More information is available at www.industrietechnik.it.

Models

Article	Control signal	Supply voltage	Power consumption	Inrush current
SEZ2M24	0(2)10 V / (0)420 mA	24 V AC/DC +/- 15%	2 W / 6 VA	1.8 A
SEZ2F24	2- point/3-point, 3-wire	24 V AC/DC +/- 15%	2 W / 6 VA	1.6 A
SEZ2M230	2- point/3-point, 3-wire	230 V AC/DC +/- 15%	6 W / 5 VA	1.2 A

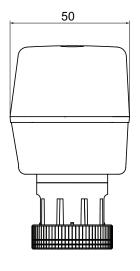
Accessories

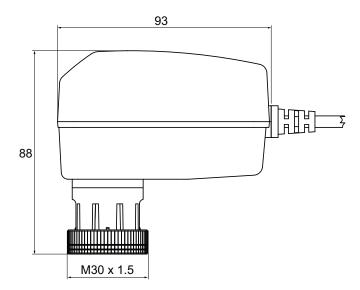
Article	Description
VA748X	Adapter for pressure independent control valves VFPI/VFPIP/VFPIM DN15-32, stroke 2.7 mm/6 mm

For VFX2/VFX3/VFX4 valves no adapters are needed.



Dimensions





[mm]

Wiring

SEZ2M24

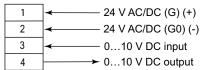
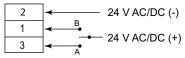


Fig. 2 1 = Black; 2 = White; 3 = Red; 4 = Green

SEZ2F24



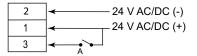
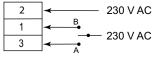
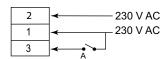


Fig. 3 Left = 3-point; Right = 2-point; 1 = Black; 2 = White; 3 = Red; A = Actuator stem extend; B = Actuator stem retract

SEZ2F230





 $Fig.\ 4\ Left = 3-point,\ Right = 2-point;\ 1 = Black;\ 2 = White;\ 3 = Red;\ A = Actuator\ stem\ extend;\ B = Actuator\ stem\ retract$

Documentation

All documentation can be downloaded from www.industrietechnik.com.